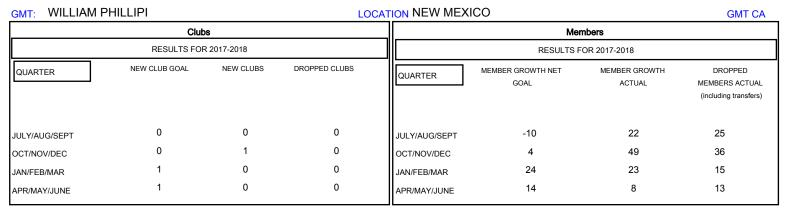
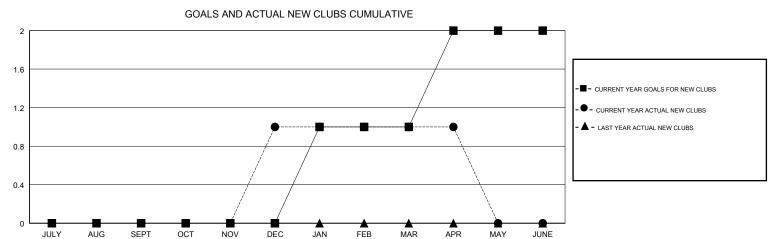


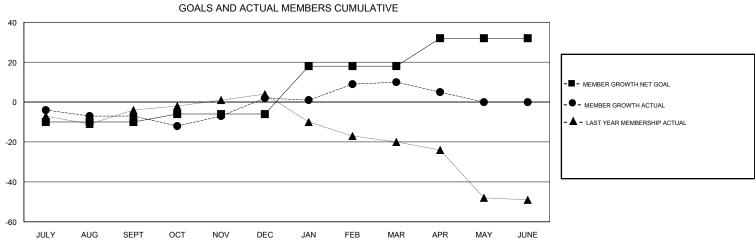
## MONTHLY MEMBERSHIP PROGRESS REPORT

## District 40 N

Results as of: 04/30/2018







DROPPED CLUBS: 0  DROPPED MEMBERS		19 CLUBS OF 29 ADDED 1 OR MORE NEW MEMBERS	GENDER DISTRIBUTION  MALE 321 (60.45%)  FEMALE 210 (39.55%)  Women Percentage Fiscal Year Goal: 50%	
DECEASED	11	CLICK HERE FOR CUMULATIVE  MEMBERSHIP DATA	TOTAL FAMILY UNIT MEMBERS	107
CLUB CANCELLED	0			56
OTHER	78		FAMILY MEMBERS PAYING HALF DUES	56
TOTAL	89		1	